

# TB20. DISTRIBUTED FIELDBUS I/O SYSTEM

With the TB20 I/O system you generate efficient and functional added value for a variety of application areas – irrespective of the fieldbus and proven in practice!







## **Energy efficiency and condition monitoring**

Of course, excessive energy consumption in your systems results in costs, but is also often a sign of a defect or of maintenance work being due. The energy meter assists you in precisely analyzing and evaluating the operating data of the relevant energy consumer. With the findings gained here, you can initiate targeted measures that can increase the energy efficiency, failure security, and not least the profitability of your systems.



#### Retrofit versus new investment

Large machines are generally long-term investment items and can often be used mechanically long beyond the service life of individual control system components. However, in order to also be able to continue using these, adaptations to new bus systems and current standards usually need to be made.

System integrators that have to unite machines of all kinds to form a functioning production line also face similar problems.

With the GND reading digital input modules of the TB20 I/O system it is possible to update many existing machines to the latest standard at an optimized price and prepare them for international use. Labor-intensive rewiring is dispensed with in the process.



## Mobility with a future

Energy storage is a central theme, especially in the field of renewable energy. Measurement and information systems, such as those used in the electromobility sector and for generating energy, often require precise parameters with regard to the voltage of the batteries used. With the ISO analog input modules you measure these values reliably and securely: The individual channels are isolated from one another. With an expanded voltage range of up to 100 V, our modules are now also available for even more applications.



#### That's cool

Production materials often need to be stored under stable environmental conditions prior to further processing. Even minor fluctuations of temperature and air humidity can then have a decisive impact on the quality of the final product.

Even in office buildings, precise control is often absolutely necessary in order to prevent damage to the substance of a building and to ensure a pleasant climate.


With the PT100/climate module you can evaluate these critical values to two decimal places and counter them in a timely fashion before damage occurs. And the energy meter module helps you control the energy consumption of the climate control system.



### The right mixture is key

Strict quantity limits often need to be absolutely observed in your dispensing and filling system. Just a little bit too much can make the finished product unusable for the consumer, and even dangerous in the worst case.

The strain gauge module assists you in monitoring the defined filling quantities and in reliably observing the limit values. The module offers you the optimal solution for all applications in which strain gauge sensors are used, regardless of whether you want to measure weight, force, or torque.




#### Three-component module design

TB20 I/O modules have three components: a separate front connector, an electronic module, and a base module. A locking mechanism ensures that all modules can be quickly mounted and securely attached on DIN rails while guaranteeing a reliable electrical connection. Likewise, all modules can be easily and quickly removed for maintenance and/or system expansions.

Modules are delivered as complete assembled units (i.e., as a single assembly) and can be installed immediately.

This makes keeping expenisve special parts in stock obsolete.




## **Hot-swap capability**

Individual modules can be replaced quickly and easily while the rest of the system keeps running. The hot-swap-compatible electronic module helps keep downtimes to a minimum.



### Clear, unique labels

The system's design ensures that each channel will be labeled clearly and uniquely, in a way that can be easily read during operation. This allows direct allocation of the terminal to the respective LED display. The labeling strips are suitable for laser printers.

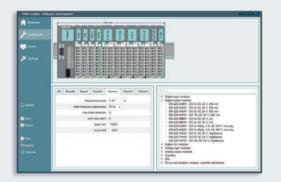


## Ideal handling, achieved with a compact design

The system's ergonomic design makes it easy to handle. Moreover, the space-saving compact dimensions behind it do not take away from the system components' heavy-duty sturdiness and reliable electrical contacts for industrial applications, which are further complemented by an IP20 protection rating.

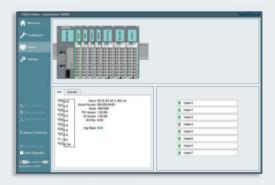
An optimal systems engineering breadth can be achieved through the use of modules with up to 16 digital or 8 analog channels and digital mix in/out modules.

## TB20-TOOLBOX



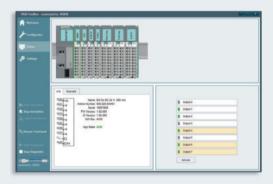
## Smart design and configuration

TB20 ToolBox makes it easy to methodically design TB20 systems. From selecting and positioning components and configuring their parameters to printing label strips and documentation for projects, every single step is combined into one single intuitive software package. Integrated terminal mapping, system width calculations, and current-carrying capacity monitoring all make it possible to quickly design systems without making any mistakes.



## **Real-time diagnostics**


TB20 ToolBox is a practical setup and servicing tool used to import configurations, display a system's current status, and analyze configuration and setup errors. An I/O map, the current parameter configuration, and diagnostic messages can all be displayed in real-time.



#### Simulation operation (I/O check)

The option of setting up the TB20 I/O system without a higher-level controller by directly reading and writing to inputs and outputs and configuring parameters for functionality testing purposes makes it easier to check the system's wiring and entire design.

This way, you can rest assured knowing that your TB20 I/O system is ideally configured and ready for use before your machine is delivered.



#### Import/Export ensures seamless cooperation

With the TB20-ToolBox, the labeling, a symbol description, and the PLC address is defined, exported, and imported for each channel. In combination with the TB20 CANopen coupler, the relevant SDOs can be seamlessly exported as an EDS file into the engineering tool of the CANopen master. Even the concrete configuration of a TB20 CANopen slave can be issued as a DCF file including node ID and Baud rate. With PDO mapping in combination with the TB20 CANopen coupler you also have the possibility to flexibly adapt the configuration for any application.



#### TB20 ToolBox training

Learn about and how to use our ToolBox in only a few minutes.

https://www.youtube.com/watch?v=1IAyW1TtHLM

## **MODULE RANGE**

Bus Coupler	Order no.	Analog Input Modules	Order no.
TB20-C, Bus Coupler PROFINET IO TB20-C, Bus Coupler PROFIBUS-DP Slave TB20-C, Bus Coupler CANopen® Slave TB20-C, Bus Coupler DeviceNet Slave TB20-C, Bus Coupler ModbusTCP TB20-C, Bus Coupler EtherNet/IP TB20-C, Bus Coupler EtherCAT	600-180-1AA11 600-151-1AA11 600-160-1AA11 600-165-1AA11 600-170-1AA11 600-175-1AA11	AI 2 x I, 0/4–20 mA, ±20 mA, 12 Bit AI 4 x I, 0/4–20 mA, ±20 mA, 12 Bit AI 2 x I, 0/4–20 mA, ±20 mA, Iso., 16 Bit AI 4 x I, 0/4–20 mA, ±20 mA, Iso., 16 Bit AI 8 x I, 0/4–20 mA, ±20 mA, Iso., 16 Bit AI 2 x U, ±10 V, 0–10 V, 1–5 V, 12 Bit AI 2 x U, ±10 V, 0–10 V, 1–5 V, Iso., 16 Bit AI 4 x U, ±10 V, 0–10 V, 1–5 V, Iso., 16 Bit AI 4 x U, ±10 V, 0–10 V, 1–5 V, Iso., 16 Bit AI 8 x U, ±10 V, 0–10 V, 1–5 V, Iso., 16 Bit AI 8 x U, ±24 V, 0–24 V, 12 Bit AI 8 x U, ±100V, 0–100 V, Iso., 16 Bit AI 2/4x R, RTD, 16 bit, 2/3/4 wire AI 8 x R, RTD, 16 bit, 2 wire AI 4 x TC, Iso., 16 Bit	600-250-4AB01 600-250-4AD01 600-250-7BB01 600-250-7BD01 600-250-7BH21 600-252-4AB01 600-252-4AD01
Digital Input Modules  DI 2x DC 24 V  DI 4 x DC 24 V  DI 8 x DC 24 V  DI 16 x DC 24 V  DI 8 x DC 24 V, GND reading  DI 16 x DC 24 V, GND reading  DI 3 x DC 24 V, 3-wire  DI 6 x DC 24 V, 3-wire  DI 4 x AC 230 V, per channel N, type 1	Order no.  600-210-0AB01 600-210-0AD01 600-210-0AH01 600-210-0AP21 600-210-0DH01 600-210-0DP21 600-210-0CC01 600-210-0CF21 600-211-0BD01		600-252-7BB01 600-252-7BD01 600-252-7BH21 600-252-4CD01 600-252-7DH21 600-253-4AD01 600-253-4BH21 600-254-4AD02
		Analog Output Modules	600-254-4AH22 Order no.
DI 8 x AC 230 V, per channel N, type 1  Digital Output Modules  DO 4 x DC 24 V, 500 mA	600-211-0BH21  Order no. 600-220-0AD01	AO 2 x I, 0/4–20 mA, 12 Bit AO 4 x I, 0/4–20 mA, 12 Bit AO 2 x U, ±10 V, 0–10 V, 1–5 V, 12 Bit AO 4 x U, ±10 V, 0–10 V, 1–5 V, 12 Bit	600-260-4AB01 600-260-4AD01 600-261-4AB01 600-261-4AD01
DO 8 x DC 24 V, 500 mA  DO 16 x DC 24 V, 500 mA  DO 8 x DC 24 V, 300 mA, sink  DO 16 x DC 24 V, 300 mA, sink  DO 4 x DC 24 V, 700 mA, High Feature  DO 8 x DC 24 V, 700 mA, High Feature  DO 16 x DC 24 V, 700 mA, High Feature  DO 2 x DC 24 V, 2 A  DO 2 x relays, 5 A, AC 230 V, change-over	600-220-0AH01 600-220-0AP21 600-220-0DH01 600-220-7AD01 600-220-7AH01 600-220-7AP21 600-220-0BB01 600-220-0BD01 600-222-0AB01	Function Modules	Order no.
		1 x counter 24 V, 500 kHz, 32 Bit 1 x counter 5 V (RS422), 4 MHz, 32 Bit 1 x SSI encoder interface 2 x Counter Economy 24 V, 1 KHz, 32 Bit 4 x Counter Economy 24 V, 1 KHz, 32 Bit Energy meter, 1 A Energy meter, 5 A Strain gauge weighing module	600-300-7AA01 600-310-7AA01 600-320-7AA01 600-300-1AB01 600-300-1AD01 600-255-7AA21 600-255-7BA21 600-256-7AA01
DO 4 x relays, 5 A, AC 230 V, change-over	600-222-0AD21	System Modules	Order no.
Digital Mix Modules  DIO 4 x In/4 x Out DC 24 V, 500 mA  DIO 8 x Out/8 x In DC 24 V, 500 mA	Order no. 600-230-0AH01 600-230-0AP21	Power and isolation Module DC 24 V, 8 A  Potential Distributor 4 x DC 24 V, High Feature  Potential Distributor 9 x DC 24 V  Potential Distributor 9 x GND  Potential Distributor 10 x AUX  Potential Distributor 4 x DC 24 V + 4 x GND	600-710-0AA01 600-730-4AD01 600-720-0AH01 600-720-0BH01 600-720-0CH01 600-720-0DH01

Potential Distributor 9 x free Pot.

## **FOLLOW US ON**









600-720-0XH01